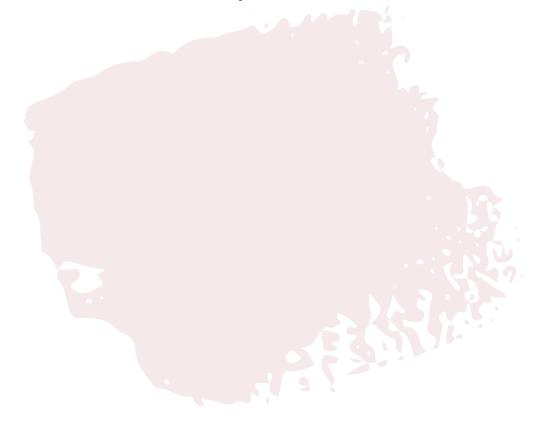


# **AMANDA RHODENIZER**

# **LOOKING INWARD**

Think of your bedroom in your home. What is an object that brings you comfort? Draw it in the space below.




# **LOOKING CLOSER**

What familiar objects do you see in this painting?			

Colour the shapes that you see in the painting.





# **GET CREATIVE**



Amanda Rhodenizer's painting, *Casual Frontier*, depicts both an interior space (the living room) and an exterior space (seen through the window). Think about the spaces in your own home and what you can see from inside for this mixed media project.



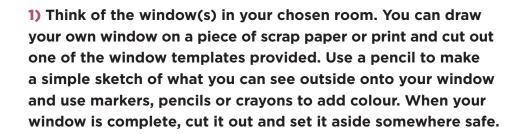
#### **MATERIALS**

- A piece of paper for the background (white or coloured paper will work)
- A few smaller pieces of scrap paper
- A variety of coloured drawing tools (pencil crayons, markers, crayons, whatever you have on hand!)
- A pencil and eraser
- Scissors and glue
- Magazines (optional)

### **PREPARATION**

• Think of a room in your home that you like to spend time in and what objects are in that space. What can you see through the window in that space?







2) Now let's think about your interior space. What colours are the walls? Is there a border or design on them?

Colour your wall and then glue your window into place.

# **GET CREATIVE**



3) Time to focus on the smaller details of this room. What type of furniture is in it? Are there any other objects in it such as curtains, pictures, or personal belongings that make it unique? Sketch out these items on scrap paper and personalize them by adding colour and outlining in marker if you wish. Alternatively, you can cut images out of magazines. Feel free to add as many or as few details as you'd like!



4) Once you have all of your room pieces complete, experiment with layering them in your composition. Objects layered on top will look closer while objects layered behind will look farther away. Try a couple of different arrangements!



5) When you are happy with your room, glue the pieces into place.

SHARE

Share your creation with us on social media using <a href="https://example.com/realization-news/">ekwartgallery and #KWAGInFocus</a>

# **LEARN**

### **ABOUT THE ARTIST**

Born in Bridgewater, Nova Scotia, Amanda Rhodenizer currently lives and works in Waterloo, Ontario, She earned a BFA from the Nova Scotia College of Art and Design in 2006, and an MFA from the University of Waterloo in 2014. Casual Frontier is the titular artwork of a larger series in which Rhodenizer explores the unique relationship between guest and host in shared living environments such as AirBnB rentals. Her paintings often include thresholds —the divide between interior and exterior or between adjoining rooms -symbolizing the distance that separates her subjects. Whether depicting figures or vacant spaces, Rhodenizer's paintings are unified by the partial narratives they present, leaving viewers curious about what may have happened before or after each moment.

# **GROUP DISCUSSION**

In your classroom or a small group, consider the questions below to generate conversation. Try having your students take a minute to think about the questions and share their ideas with a partner to help them articulate their ideas before discussing the topics as a whole group.

- What do you think is the focal point of this painting and what visual cues differentiate it from the rest of the painting? If there is more than one focal point suggested, how do our eyes move between them?
- Considering the painting as a moment in time, discuss what may have happened before or after this moment. What clues are given in the painting?

## **EXTENSION ACTIVITIES**

### At Home:

Ask students to take a photograph of a room in their home as it is (no staging or cleaning up beforehand!). They should spend some time examining the photograph and noticing all the details. Using visual clues from the photograph, have them write down either in point form or in short paragraphs what may have happened in the room before the photograph was taken.

# **ART TERMS**

# **COMPOSITION**

The arrangement of objects or figures within a space; or the artist's decision to capture a specific spatial arrangement.

# **FOCAL POINT**

A focal point is a part of the composition that the eye is naturally drawn to. Paintings can have multiple focal points or none at all.

## **CROSS-CURRICULAR CONNECTIONS**

Social Studies, analysis and critical thinking, Language - Creative Writing, Mathematics

# **ADDITIONAL RESOURCES**

Artist Website: https://www.arhodenizer.com/#1

Kitchener-Waterloo Art Gallery - Recent Acquisition: Casual Frontier. https://kwag.ca/content/recent-acquisitions

Aggerholm, Barbara. "Imagery that makes you wonder" The Record.com. 22 Oct 2018.

https://www.therecord.com/whatson-story/8980380-imagery-that-makes-you-wonder/

Video of Artist. *Ontario Heritage Trust*. August 2017.

https://www.heritagetrust.on.ca/en/index.php/myontario/stories/amanda-rhodenizer

